



VAST **Security Station**

A Quick-to-set-up A.I. Surveillance System

Product Description

VIVOTEK's VAST Security Station (VSS) is an easy-to-use, all-around, AI-powered IP video surveillance software designed to help you manage tens of thousands of cameras with ease and focus on only what matters to you through VIVOTEK AI solutions. With two variants VSS Standard and VSS Professional, you can choose what's best for your organization and scale up the whole system anytime.

Diverse Feature Support



Deep Search



Video Recording

Encryption



GIS/GPS

TCP message

E-map

ТСР



Data Magnet



Digital Watermark



Video Export Encryption





Dashboard







Matrix



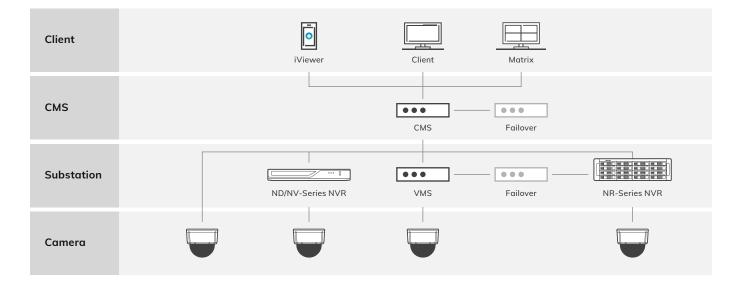
CMS/Substation

Failover





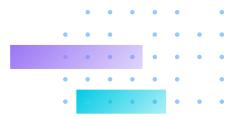
VSS Architecture Overview



Specification

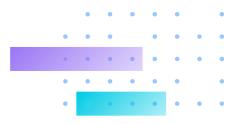
Product Edition		VSS Lite	VSS Std	VSS Pro		
		VSS Lite	VSS Standard	VSS Professional		
Product Overview		Free entry-level VMS for basic surveillance needs	Cost-effective solution for small and mid-size business	Designed for mid-size to large-scale projects requiring central management and 24/7 operations		
Software Version			1.0			
System						
Deployment						
Maximum Number of Car	neras Per Server ¹	32	128	320		
Maximum Number of Clier	nts Per Server	200				
Maximum Number of Sime Streaming Output Per Ser		2,048				
Maximum Number of Sub	stations Per System	0	32 ² (ND/NV series NVR)	700 (ND/NV series NVR, VSS Pro NR series NVR, VSS Professional Station)		
Maximum Number of Car	neras Per System	32	128	22,400 ³		
Licensing						
Complimentary Camera License		32 (VIVOTEK cameras only)	8	0		
Platform						
Server	Windows	Windows 11, 10 (64-bit), 7 (64-bit); Windows Server 2012, 2016, 2019 (Server Core installation type is not supported)				
	Virtual Machine	-	-	• (Coming soon)		

Please refer to the system requirements when designing your surveillance deployments.
The maximum number of substations per system is obtained by dividing the number of cameras a ND/NV series NVR supported by the total maximum number of cameras per system.
The maximum number of cameras per system is obtained by 320 cameras per server X 70 substations per system or 32 cameras per server X 700 substations per system.



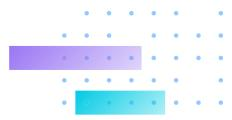
Client	Windows 11, 10 (64-bit), 7 (64-bit); Windows Server 2012, 2016, 2019 (Server Core installation type is not supported); macOS 10.16 Big Sur ⁴				
Mobile APP	iViewer (iOS/Android)				
Language	, 				
Language		nan, Italian, Japanese, Korean, Portuguese panish, Thai, Traditional Chinese, Turkish, \			
General					
Video					
Video Format		MJPEG, MPEG4, H.264, H.265			
Video Resolution		Up to 12 Megapixels			
Audio					
Audio Format		G.711, G.726, AMR, MPEG-2 AAC-LC			
Audio Capability		Two-way audio			
Key Features					
Live View					
Maximum Number of Display Channels Per Monitor ⁵		64			
Display Layout Option	Equal: 1x1, 2x2, 3x3, 4x4, 5x5, 6x6, 7x7, 8x8; Panorama: 1P+6, 2P, 2P+3, 3P; Focus: 1+12, 1+16, 1+3, 1+5, 1+7, 1+9, 2+8; Vertical: 1V+6, 2V+2, 2V+3, 3V, 3V+4, 4V, 4V+4, 5V				
Custom Layout		٠			
Camera Tour	•				
View Cell Source		Camera streaming, E-map, webpage			
Fisheye Display Mode		10, 1P, 1R, 103R, 4R, 2P, 4R Pro, 108R			
3 rd Party Fisheye Dewarping	-	٠	•		
Multi-Sensor Display Mode		1P, 1R, 1P2R, 1P3R			
Display Watermark		٠			
Recording					
Maximum Number of Recording Channels Per Recording Group ⁶	32	128	320		
Additional Recording Time for Event Recording	Pre-event recording time: 3 ~ 15 (sec.); Post-event recording time: 10 ~ 60 (sec.)				
Recording Stream Type	Unicast				
Recording Stream	Single				
Recording Mode	Continuous, customized schedule, event				
Activity Adaptive Streaming	•				
Recycle Options	By remaining storage space, by the set number of days				
Recording File Format	3GP				

The limitations of macOS client: (1) Only supports 3GP as exported video format 3GP; (2) AD login cannot be set up in macOS client; (3) Only supports the joystick AJ-001; (4) Only supports one-way audio; (5) Does not support standalone player; (6) Does not support third-party fisheye dewarping.
The maximum number of monitors depends on the capability of your system.
Please refer to system requirements when designing your surveillance deployments.



Video Encryption					
Digital Watermark		•			
Exported Video Encryption		• (AES-256 CTR)			
Recording Encryption		-	-	• (AES-256 CTR)	
Playback					
Maximum Number of Disp	lay Channels Per Monitor ⁷		64		
Display Layout Option			7, 8x8; Panorama : 1P+6, 2P, 2P+3, 3P; Foc ical : 1V+6, 2V+2, 2V+3, 3V, 3V+4, 4V, 4V+4		
Custom Layout			0		
Playback Mode			Asynchronous, synchronous		
Playback Control		1/64X ~ 64X sp	eed control, next/previous frame, pause, pl	ay, rewind, stop	
Playback Timeline		Ev	vent timeline interval display, scale adjustme	ent	
Display Watermark			٥		
Search					
Bookmark Search			٠		
Calendar Search		•			
Event Search		•			
Thumbnail Search			٥		
Log Search			٥		
Data Magnet Search		-	•	•	
Alarm Search		-	٠	•	
Smart Search		-	٠	•	
	Object Search	-	(People, vehicle)	(People, vehicle)	
Deep Search ⁸	Attribute Search	-	(People: gender, age, clothing color, accessories; Vehicle: type, color)	(People: gender, age, clothing color, accessories; Vehicle: type, color)	
	Scene Search	-	• (Line crossing, intrusion, loitering)	• (Line crossing, intrusion, loitering)	
Re-Search ⁹		-	-	• (Search by similar appearance)	
Export					
Exported Snapshot Format		JPEG, PNG			
Exported Video Format		3GP			
VIVOTEK Standalone Player					
Layout		Single, multiple			
Custom Layout		According to playback export layout configuration			

The maximum number of monitors depends on the decoding capability of your system.
Please note that (1) The number of cameras a server can search is limited by your system capability; (2) The supported Deep Search features may vary depending on the specifications of camera models; (3) For cameras under ND/NV series NVRs, the supported Deep Search features may vary depending on the specifications of ND/NV series NVRs.
The maximum number of searchable objects is 200,000, which will limit the number of selectable cameras and search time intervals. Searching beyond the limit will result in a timeout.



Supported Video Format		3GP, MP4			
Playlist Control		Drag and drop, play and delete selected or all videos			
Playback Mode			Asynchronous, synchronous		
Playback Control		1/64X ~ 64X speed control, next/previous frame, pause, play, rewind, stop			
Playback Timeline		E	Event timeline interval display, scale adjustme	ent	
Snapshot			JPEG, PNG		
Exported Video Format			3GP		
Alarm Management					
Maximum Alarm Period		-	30 (sec.)	30 (sec.)	
Schedule Type		-	Continuous, schedule	Continuous, schedule	
Alarm Trigger Type	Camera Event	-	General: Audio detection, camera DI/DO, camera disconnected, IR (Infrared), motion detection, PIR (Passive infrared), PPTZ (Panoramic PTZ), recording error,SD card life expectancy detection, shock detection, stop recording, tampering detection, temperature, video loss (Video server only); Video Content Analysis: Intrusion detection, loitering detection, line crossing detection, unattended object detection, nissing object detection, running detection, crowd detection, running detection, parking violation detection, restricted zone detection, smart tracking, zone detection; Trend Micro IoT Security: Brute force attack, cyberattack, quarantine	General: Audio detection, camera DI/DO, camera disconnected, IR (Infrared), motion detection, PIR (Passive infrared), PPTZ (Panoramic PTZ), recording error,SD card life expectancy detection, shock detection, stop recording, tampering detection, ine crossing detection, unattended object detection, neisring object detection, running detection, crowd detection, running detection, parking violation detection, restricted zone detection; Trend Micro IoT Security: Brute force attack, cyberattack, quarantine	
	System Event	-	ND series NVR: Storage failure, storage full, network disconnected, fan status, brute force attack, cyberattack, quarantine; NV series NVR: Storage failure, storage full, network disconnected, abnormal g-sensor motion, speeding, GPS disconnected; Counting Camera: Number of remaining people ¹⁰	ND series NVR: Storage failure, storage full, network disconnected, fan status, brute force attack, cyberattack, quarantine; NV series NVR: Storage failure, storage full, network disconnected, abnormal g-sensor motion, speeding, GPS disconnected; NR series NVR/VSS Professional Station: Storage failure, storage full, network disconnected; Counting Camera: Number of remaining people ¹⁰	
	External Device Event	-	Data Magnet, I/O box DI/DO, TCP message, virtual trigger	Data Magnet, I/O box DI/DO, TCP message, virtual trigger	
Alarm Action		-	Add bookmark, go to camera presets, go to e-map, play audio file with network audio device, set DO status, start to record video, send email with snapshot ¹¹ , send HTTP requests (GET/POST method), send live streaming, sound the alarm	Add bookmark, go to camera presets, go to e-map, play audio file with network audio device, set DO status, start to record video, send email with snapshot ¹¹ , send HTTP requests (GET/POST method), send live streaming, sound the alarm	
Alarm Result Display		-	By list, by thumbnail	By list, by thumbnail	
Alarm Search Filter		-	Time, trigger type, status, name, trigger source	Time, trigger type, status, name, trigger source	
Alarm Status		-	New, in progress, false alarm, close	New, in progress, false alarm, close	
Alarm Result Export		-	3GP, CVS	3GP, CVS	
Additional Time for Expor	ted Alarm Clip	-	Pre-triggered: 1 ~ 10 (min.); Post-triggered: 1~60 (min.)	Pre-triggered: 1 ~ 10 (min.); Post-triggered: 1~60 (min.)	



PTZ				
PTZ Control Mode		Pan and tilt control (Mouse drag and move, click to move); Zoom control (Button, mouse wheels)	click to move); Zoom control	
PTZ Operation		Home, preset, patrol, au	to pan, auto focus, manual focus, focus spe	ed, zoom speed, tracking
Tracking Mode			Smart Tracking Advanced, auto tracking	
E-map				
Supported Image Format		-	BMP, GIF, JPG, PNG, SVG	BMP, GIF, JPG, PNG, SVG
Supported Items		-	Camera, DI/DO (Camera, NVR), regional map	Camera, DI/DO (Camera, NVR), regional map
Map Control		-	Tilt angle adjustment, zoom in/out	Tilt angle adjustment, zoom in/out
Map Elements Control		-	Add and remove items (Camera, DI/ DO, regional map), click icon for live view/ playback/ PTZ control, FOV direction adjustment, icon/ FOV color, icon/ FOV type	Add and remove items (Camera, DI/ DO, regional map), click icon for live view/ playback/ PTZ control, FOV direction adjustment, icon/ FOV color, icon/ FOV type
Alarm Notification		-	Video prompt	Video prompt
Video Content Analy	sis			
VCA (Counting) Report		-	٠	•
Backup				
External Network Storage	2	NAS (SMB/CIFS), iSCSI		
Backup Settings		Select cameras, schedule, upload limit		
Video Wall				
Matrix		-	-	•
User Management				
Maximum Number of Use	r Accounts Per Server		4,096	
User Account Manageme	nt	Basic user account, Windows Active Directory user account		
	Administrator	•		
User Role	Customizable		٠	
	User Pre-defined	-	-	٠
User Permission Manage	ment	Accessible devices, configuration, operation		
Failover				
Server Type	CMS	-	-	1+1 redundancy
Control 13pc	Substation	-	-	N x M redundancy
System Monitoring				
System Monitoring	Server Status	CPU, memory, network, storage		
Dashboard	System Error List		٠	
Diagnostic Service		•		
Log Management			٠	



Integration a	and Compat	ibility				
3 rd Party Inte	egration					
	D	ata Source Type	-	3 rd party data source, access control, POS, VIVOTEK License Plate Recognition	3 rd party data source, access control, POS, VIVOTEK License Plate Recognition	
Data Magnet		ata Display on View cell	-	٠	٠	
	S	earch Result Display	-	By list, by chart	By list, by chart	
		earch Result Exported ile Format	-	CSV, PNG	CSV, PNG	
TCP Message			-	•	٠	
Network Audio	Solution		-	Trigger recorded announcements; Speak live directly; Broadcast (By group, by schedule)	Trigger recorded announcements; Speak live directly; Broadcast (By group, by schedule)	
Transportation	Solution		-	-	GIS Maps (Google Map, Open Street Map (OSM)); User-defined maps; Vehicle GPS tracking; Tracks playback	
Device Com	patibility					
Camera ¹²				VIVOTEK 8000/9000 series		
Substation ¹³			-	VIVOTEK ND/NV series NVR	VIVOTEK ND/NV series NVR, VSS Pro NR series NVR, VSS Professional Station	
Joystick			-	VIVOTEK Joystick AJ001, AJ002	VIVOTEK Joystick AJ001, AJ002	
Network Audio	Device		-	VIVOTEK AU-001, AU-002	VIVOTEK AU-001, AU-002	
Wiegand Conv	rerter		-	VIVOTEK AO-20W	VIVOTEK AO-20W	
I/O Box			-	Advantech ADAM-6000 series; Chiyu CYT-133SC; MOXA ioLogik E1210, E1211, E1212, E1214	Advantech ADAM-6000 series; Chiyu CYT-133SC; MOXA ioLogik E1210, E1211, E1212, E1214	
Access Contro	I		-	Chiyu CSS-R11 (Expanded by CSS-A11); SOYAL AR-837 series; ZKTeco SpeedFace-V4L	Chiyu CSS-R11 (Expanded by CSS-A11); SOYAL AR-837 series; ZKTeco SpeedFace-V4L	
POS			-	ARCH	ARCH	
Camera Inte	gration					
Video Source			VIVOTEK	VIVOTEK, ONVIF, RTSP	VIVOTEK, ONVIF, RTSP	
	Basic Setti	ng	Camera name, streaming protocol (TCP,UDP,HTTP,HTTPS)			
VIVOTEK	Video Setti	ing	Video codec, resolution, maximumframerate, intra frame period, video quality, target bit rate, policy (Frame rate priority, image quality priority), Smart Stream			
Camera	Image Sett	ling	Color mode, mount type (Fishe	eye lens only), power line frequency, timestamp, video title, videoorientation		
	Multicastin servers to	g of live streams from clients	٠			
	Profile		-	Profile S	Profile S	
ONVIF	Video		-	H.265, H.264, MPEG4, MJPEG	H.265, H.264, MPEG4, MJPEG	
	Audio	Format	-	G.711, G.726, MPEG- 2 AAC-LC	G.711, G.726, MPEG- 2 AAC-LC	
camora	Audio	Capability	-	One-way audio	One-way audio	
	Control		-	PTZ control (Up, down, left, right, zoom in/out)	PTZ control (Up, down, left, right, zoom in/out)	

12. For supported camera models,please refer to https://www.vivotek.com/device_pack#supported_models. 13. ND8321 is excluded.



ONVIF Camera	Discovery	-	٠	٠		
	Event	-	Motion, camera DI/DO, video lost (Video server only)	Motion, camera DI/DO, video lost (Video server only)		
NVR Integrat	NVR Integration					
Add NVR	Auto Scan	-	٠	٥		
	Manual	-	٠	•		
	From VIVOCloud	-	-	٥		

License

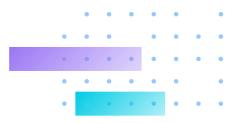
	VSS Standard			
	VSS Std Camera License	Camera License for VSS Standard Edition		
	VSS Std-To-Pro Camera License	Edition Upgrade License from VSS Standard to VSS Professinal		
License Type	VSS Professional			
	VSS Pro Camera License	Camera License for VSS Professional Edition		
	VSS Pro Embedded NVR-Camera License	Camera License for VIVOTEK ND/NV Series Substations on VSS Professional Edition		

System Requirements

VSS Server				
Operating System	Windows 11, 10 (64-bit), 7 (64-bit) Windows Server 2019, 2016, 2012 (Server Core installation type is not supported)			
Server	Up to 64-CH	Up to 128-CH	Up to 256-CH	Up to 320-CH
Desktop CPU	8th Generation Intel [®] Core™ i3 Processors or above		8th Generation Intel [®] Core™ i7 Processors or above	
RAM	8 GB or above		16 GB or above*	
Total Storage Throughput***	288 Mbps 576 Mbps		1152 Mbps	1440 Mbps
Network Interface	Ethernet, 1 Gbps or above**		Ethernet, 2.5 Gbps or above**	

[Note] The camera settings in the above table are tested by H.264, 1080P, CBR, and 4 Mbps for each channel; the actual situation depends on the users' system status.

* Please use a dual-channel memory configuration.
** Please consider the throughput of viewing, recording, and server network bandwidth when designing your surveillance deployments.
*** The total storage throughput refers to 4KB random write throughput. The combined maximum bitrate of cameras cannot exceed the total storage throughput.



System Requirements

VSS Client & Matrix					
Operating System		Windows 11, 10 (64-bit), 7 (64-bit) Windows Server 2019, 2016, 2012 (Server Core installation type is not supported)* macOS 11 Big Sur			
	H.264, 720P, 2Mbps for each channel**	8-CH	16-CH	32-CH	
Client Display Channels	H.264, 1080P, 4Mbps for each channel***	6-CH	10-CH	18-CH	
	H.265, 1080P, 4Mbps for each channel	3-CH	5-CH	9-CH	
Desktop CPU	Desktop CPU		8th Generation Intel [®] Core™ i5 Processors	8th Generation Intel [®] Core™ i7 Processors	
RAM****		8GB or above	8GB or above	16GB or above	
Graphics Card****		Support Direct3D Acceleration with 1GB Video RAM			
Network Interface		Ethernet, 1Gbps or above			

*Independent graphics card is necessary when using Windows Server OS. ** Display requirements of 3MP fisheye camera equal to 720P camera. *** Display requirements of 5MP fisheye camera equal to 1080P camera. **** Please use a dual-channel memory configuration. ***** Please update to the latest GPU driver. If you plan to install both VSS Server & Client on the same PC, please consider the combined loading when evaluating system requirements.

