

SN-CHP8650CDR(-K)-Z30-SS

5MP 30x IR Explosion-proof Network Camera



Key Features

- 1/2.8" STARVIS™ CMOS
- 30x optical zoom,16x digital zoom
- Supports detection and capture of faces, humans, and vehicles, as well as smoke and flame detection.
- Intelligent analysis: intrusion, single line crossing, double line crossing, loitering, wrong-way, illegal parking, and people counting.
- True WDR, 3D DNR, ICR, HLC, BLC, Defog
- IR distance up to 100m
- -K: Support fiber optical interface
- Material: 316L Stainless steel, IP68 water resistant
- ATEX: II 2 G Ex db IIC T6 Gb, Ex II 2 D Ex tb IIIC T80°C Db

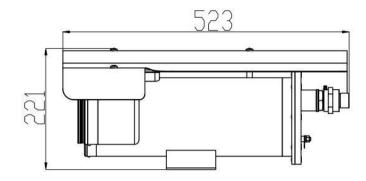
Specification

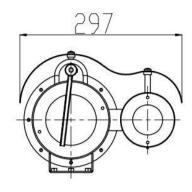
Camera		
Image Sensor	1/2.8" Progressive Scan CMOS	
Max. Resolution	5MP, 2592(H) × 1944(V)	
Min. illumination	Color: 0.07 Lux @ (F1.6, AGC ON), B/W: 0.02 Lux @ (F1.6, AGC ON), 0 Lux with IR	
Electronic Shutter	Auto/Manual, 1/5 to 1/100,000s	
Day & Night	Auto (ICR)	
Wide Dynamic Range	True WDR	
Wiper	Support	
Lens		
Focal Length	5.3 to 159 mm, 30x Optical Zoom	
Max. Aperture	F1.6 to F4.3	
Angle of View	H: 56.3° to 2.7°, V: 42.4° to 2.0°	
Zoom Speed	Approx. 2.5 s	
Digital Zoom	16x	
Iris Control	Auto/Manual	
Focus Control	Auto/Manual/Semi-automatic	
DORI Distance		
Detection	104 to 3,120 m (341.2 to 10,236.2 ft)	
Observe	41.6 to 1,248 m (136.5 to 4,094.5 ft)	
Recognize	20.8 to 624 m (68.2 to 2,047.2 ft)	
Identify	10.4 to 312 m (34.1 to 1,023.6 ft)	
	Identify) is a standard system (EN-62676-4) for defining the ability of a person viewing the video to covered area. The numbers in this table do not reflect intelligent function distances.	
Illuminator		
Illuminator Type	IR	
Illumination Distance	Up to 100m (328.1 ft)	
Illumination On/Off Control	Auto/Manual	
Intelligent Analytics		
Multi-Object Detection	Support face, human, vehicle detection and capture	

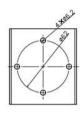
Smoke and Flame Detection	Support
Intelligent Analysis	Intrusion, Single line crossing, Double line crossing, Loitering, Wrong-way, Illegal parking, Smart Motion Detection (support the accurate detection of vehicle and human)
People Counting	Support
Video and Audio	
Streaming Capability	3 Streams
Stream/Frame Rate	Stream1: 2592×1944, 2592×1520, 1920×1080, 1280×720 @25/30fps Stream2: D1, VGA, CIF @25/30fps Stream3: VGA, CIF, QVGA @25/30fps
Bit Rate Control	CBR/VBR
Bit Rate	Stream1: 200 kbps to 12 Mbps Stream2: 100 kbps to 6 Mbps Stream3: 100 kbps to 3 Mbps
Smart Encoder	Support
Region of Interest (ROI)	Support
Audio Compression	G.711 A-law, G.711 μ-law, RAW_PCM
Audio Bit Rate	64 kbps (G.711), 128 kbps (RAW_PCM)
lmage	
Image Adjustment	Brightness, Sharpness, Contrast, Saturation adjustable
Scene Setting	Indoor, Outdoor, Mirror
Exposure Mode	Auto, Manual, Shutter priority, Iris priority
White Balance	Auto, Tungsten, Fluorescent, Daylight, Shadow, Manual
Day/Night Setting	Auto, Day, Night, Timer
Noise Reduction	2D/3D DNR
Image Enhancement	HLC, BLC, Defog, WDR, Anti-shake
Privacy Masking	Support 8 zones, mask color configurable
Event	
Alarm Triggers	IVS, Motion detection, Alarm input, Network alarm, Disk alarm, Day/Night switch alarm, Abnormal sound detection
Event Action	Alarm record, SMTP upload, FTP upload, Alarm output, Audible alarm output
Network	
Protocols	IPv4/IPv6, HTTP/HTTPS, DNS, DDNS, DHCP, PPPoE, RTSP/RTCP/RTP, TCP/UDP, NTP, ARP, UPnP, FTP SMTP, QoS, ICMP, IGMP, SMTP, 802.1x, SNMP, Multicast
Interoperability	ONVIF (Profile S/T/G/M), SDK, CGI
· · · · ·	

Security	IP address filter, encrypted HTTPS, Illegal login lock, IEEE 802.1x
Web Viewer	<ie11, chrome,="" edge<="" firefox,="" microsoft="" td=""></ie11,>
Interface	
Network Interface	1 × RJ-45, 10/100 Mbps self-adaptive Ethernet port
Fiber Optical	-K: 1 single module fiber interface
Audio Interface	1ch Input, 1ch Output
Alarm Interface	2ch Input, 1ch Output
RS-485	Support
CVBS Interface	Support
SD Card Slot	Built-in, up to 256GB
Reset Button	Built-in
General	
Language	English, Chinese, Polish, Italian, Portuguese, Spanish, Russian, French, Czech, Hungarian. Default: English
Power Supply	100 to 240VAC
Power Consumption	Less than 36W
Operating Temperature	-40°C to 60°C (-40°F to 140 °F)
Operating Humidity	Less than 90% RH
Ingress Protection	IP68
Certifications	ATEX: Ex II 2GD Ex db IIC T6 Gb /Ex tb IIIC T80°C Db; IECEx: Ex db IIC T6 Gb /Ex tb IIIC T80°C Db
Material	SUS316L
Dimensions	523 × 297 × 221 mm (20.6 × 11.7 × 8.7 inch)
Difficultions	

Dimensions (mm)







Accessories

Optional:



SN-BK401A-SS Wall Mount



SN-BK400-SS(P/F/D)
Junction Box



SN-BK404 Pole Mount



SN-CPL10A-SS Washing Tank



SN-BK405-SS Corner Mount



Flexible Tube