DIREKTRONIK

POWER QUALITY ANALYZER

Item 20114250





POWERCOMPACT3020 is a powerful, portable network analyzer developed for professional analysis of consumption and power quality of the most complex electrical networks. It can be used on single-phase, two-phase, three-phase (balanced and unbalanced) networks, low and medium voltage. The advanced features and analysis software supplied makes it a suitable tool to the most demanding professional needs.

Complete Kit:

- Voltage test leads POWERCOMPACT/VTL 4 pcs
- Cocodrile POWERCOMPACT/AL 4 pcs
- Rowgosky AC current clapms (ULTRAFLEX3000) 3 pcs
- Battery pack POWERCOMPACT/BAT (4x AA NiMh 2100mAh) – 1 pc
- mSD 8Gb1
- External power supply + adapters POWERCOMPACT/PS
 1 set
- Calibration certificate
- User manual
- Transportation case









POWER QUALITY ANALYZER

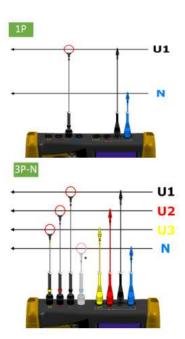
Main Features:

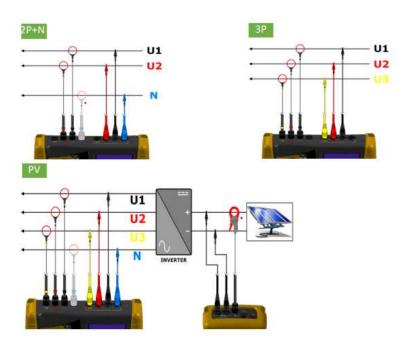
Multiple Inputs

- 3 voltage channels **U1**, **U2** and **U3**, with common neutral (N), and the 4 independent current channels **I1**, **I2**, **I3**, in.
- An independent, auxiliary voltage input (UAUX) and an independent, auxiliary current input (IAUX) are also available.

This feature makes the equipment a suitable tool for the analysis of all types of low voltage electrical systems such as :

- o 3φ+N
- ο 3φ
- 2φ
- ο 1φ
- o PV systems





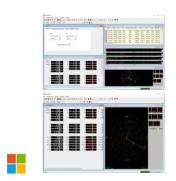
_ ___ (

KPS-POWERCOMPACT3020

POWER QUALITY ANALYZER

Powerfull Analysis:

- Data storage through external SMD card (8 Gb)
- Communication to PC through USB port
- Proffesional Software PowerCompactStudio for full analysis of parameters, events, graphs...etc



Functions:

- Two input channels:
- o Main channel: 4 voltage inputs and 4 current inputs
- o Auxiliary channel: 2 voltage inputs and 1 current input.
- Complete energy analysis: V, I, P, Q, S, F, FP, THD%, average / minimum / maximum values, instantaneous, energy consumed and generated, both three-phase and for each phase.
- Harmonic measurement of voltage and current up to order 50 for each phase and for the neutral.
- Load unbalance.
- Record of events in the electrical system: interruptions, surges and brownouts.
- Analysis of energy quality according to EN 50160 standard.
- Visualization of voltage and current waveforms.
- Adjustment of up to 4 tariff bands for calculating energy expenditure.
- Register of 2 adjustable alarms.
- Capture and registration of transients and starting currents.
- Long-term records with adjustable sampling period.

Additional Characteristics:

- A main channel and an auxiliary channel for the simultaneous study of two electrical networks.
- Possibility of connection in 6 types of electrical systems: single-phase, two-phase, balanced three-phase with and without neutral and unbalanced three-phase with and without neutral.
- Automatic detection of the current clamps used.
- Automatic check of a correct connection to avoid errors in the installation of the instrument.
- Shortcut keys to the different menus to facilitate the use of the analyzer.
- Rotating LCD screen for viewing in both orientations.
- 2GB microSD card supplied with the kit for long records.
- Magnetic support on the back of the instrument for fixing to metal doors.
- Large capacity rechargeable battery that guarantees more than 24 hours of operation.
- Three flexible clamps up to 3000A included with the instrument.

SPECIFICATIONS	
DISPLAY	
Dimensions	68x68 mm
Туре	128x128 FSTN Negative dot matrix LCD
Backlight	White LED
Languages	English - Spanish - Italian - German - French
KEYPAD	
Туре	Membrane keypad with 10 double-function keys POWER
SUPPLY	
External power supply	wall-plug switching; input 100-240VAC ±10% 47-63Hz with interchangeable plug; output 7.5VDC - 12W
Battery pack	4 x AA NiMh 2100mAh
Duration of the battery charge	>24h (wireless off)
CONNECTING SYSTEMS	
Systems frequencies	50Hz – 60Hz – 400Hz
Single pase	✓
Two pase	✓
Three-phase, 3-wires, balanced	✓

SPECIFI	CATIONS
Three-phase, 3-wires, unbalanced	✓
4-phase, 4-wires, balanced	✓
4-phase, 4-wires, unbalanced	✓
CONNECTIONS	
Voltages	Flexible cables L = 1.5m; 2.5mm2 - 36A; 1000V CAT III - 600V CAT IV with a 4mm, 90° protected blade plug connector, cocodrile clips with a 45mm opening (for sections up to 32mm) and magnetic captors
Currents	Interchangeable amperometric sensors
FUNCTIONS	
Traditional electrical análisis	V, I, P, Q, S, F, PF, THD(V)%, THD(I)%, cos , , peaks, minimums, maximums, averages, max. demands,etc.
Neutral current	Measured
Three phase counters	kWh, kVArh, kVAh, both absorbed that generated
Counters for each single pase	kWh, kVArh, kVAh, both absorbed that generated
Cogeneration	✓
Waveforms	V & I
Harmonics	Values and histograms up to the 50th order

SPECIFICATIONS	
Sags	Dips, swells & interruptions
Transients	Overvoltages & overcurrents
Unbalance	✓
Test EN 50160	✓
Inrush current	✓
DC measures	✓
K factor	Up to the 25th order
Alarms	Displayed
Alarms log	5 at display
Tariff bands	4
Energy costs	✓
IEC 61724 network parameters	✓
MEASUREMENTS	
Sampling frequency	128 samples per cycle (adaptive in 40Hz-70Hz range) 16 samples per cycle at 400HZ
Data record rate	1 sec.
Data storage rate	User selectable: 1", 5", 3", 1', 5', 15'
Type of connections available	Three-phase (3 or 4 leads), two-phase (2 leads), and single phase grid

SPECIFI	CATIONS
Type of grid which can be connected	Low and medium voltage (LV and MV)
VOLTAGE (TRMS)	
Channels	3 channels with common neutral + 1 independent, auxiliary channel
Input impedance	4 Mohm
Scales	2
Direct Measurement	Phase-phase: 7-1000VAC 40-70Hz Phase-neutral: 5-600VAC 40-70Hz Aux: 5-1000VAC 40-70Hz, 10-1400VDC
Measurement with VT	Ratio: 1-60000 Maximum value which can be displayed: 20MV
Permanent overload	Phase-phase: 1200VAC Phase-neutral: 700VAC Aux: 1200VAC, 1700VDC
Sensitivity	5VAC Phase-neutral, 7VAC Phase-phase, 10VDC
CURRENT (TRMS)	
Channels	5 independent channels
Input impedance	10KOhm
Scales	4
Measurement with current clamps	Ratio: 1-60000 Maximum value which can be displayed: 500KA
Sensitivity	0,2% of F.S.

SPECIFIC	CATIONS
POWERS	
Single phase power	Values < 999 GW, Gvar, GVA
Total power	Values < 999 GW, Gvar, GVA
POWER COUNTERS	
Maximum value before reset	9999999 kWh, kvarh, kVAh
ACCURACY	
RMS voltages:	Scale 1 ±0.25% + 0.1%FS @ RMS V < 350VAC Scale 2 ±0.25% + 0.05%FS @ RMS V > 350VAC
RMS currents:	Scale 1 ±0.25% + 0.1%FS @ RMS I < 5% IN clamp Scale 2 ±0.25% + 0.05%FS @ 5% < RMS I < 20% IN clamp Scale 3 ±0.25% + 0.05%FS @ 20% < RMS I < 50% IN clamp Scale 4 ±0.25% + 0.05%FS @ > 50% IN clamp Power ±0.5% + 0.05%FS
Power Factor (PF)	±0.5°
Frequency	±0.01 Hz (40-70Hz)
Active power count (kW)	Class 0.5
Reactive power count (kVar)	Class 1
HARMONIC ANALISYS	Up to 50th order Up to 7th at 400Hz
ANALYSIS of EN50160 parameters	
Interruptions	>500mS

COFOLE	CATIONIC
SPECIFIC	CATIONS
Dips	>500mS
Swells	>500mS
Transient ANALYSIS	
Swells and overcurrents	>150uS
Inrush current analysis	RMS continuous sampling every 2 periods – Duration 1, 2, 5, 10 sec.
COMUNICATION	
USB	to PC
DATA STORAGE	
Internal memory	64kB
External memory	Micro SD (4GB included)
OPERATING CONDITIONS	
Operating temperature	-10 to +55 °C
Storage temperature	-20 to +85 °C
Relative humidity	Max 95%
Maximum altitude a.s.l. (600V CAT III)	2000 m
EC COMPLIANCE	
Directives	93/68/EEC (Low Voltage Electrical Equipment); 89/336/EEC and 2004/108/EC (EMC - Electromagnetic Compatibility); 2006/95/EC - 72/23/EEC (LVD - Low Voltage Directive); 2002/95/EC (RoHS - Restriction of Hazardous Substances); 2002/96/EC and 2003/108/EC (WEEE - Waste Electrical and Electronic Equipment); IEC 61724 REFERENCE STANDARDS:

SPECIFICATIONS	
Safety	
Electromagnetic Compatibility (EMC)	EN 61326 ; EN 61326/A1 ; EN 61326/A2 ; EN 61326/A3
Temperature	IEC 60068-2-1 (Operating temperature) IEC 60068-2-2 (Storing temperature)
Vibrations	EC 60068-2-6
Humidity	IEC 60068-2-30 (Humidity)
Overload	IEC 60947-1

Product Code Information	
SKU	KPSPQA2030CBINT
EAN code	8435394776194
UPC code	810053671948
Pcs/export carton	1

